

## Zhejiang Yongtallong Electronic Co.,Ltd.

No.320. Tongsheng Road Tongxiang ,Jiaxing City, Zhejiang Province ,P.R.China 314500 www.ytl-e.com

# **Data Sheet**

#### **DEM1A Series**

DIN Rail Multifunctional Single phase Power Meter (MID Certified)

**DEM1A001:** Basic Type, no communication, SO output (variable constant), with different measurements way

DEM1A002: RS485 MODBUS/DLT645 dual protocol with different measurements way

DEM1A102: RS485 MODBUS/DLT645 dual protocol, Multi-tariff function, with different measurements way

# More options to meet different requirements from market !



# **Single Phase Multifunctional Meter**

The DEM1A Series Digital Power Meter works directly connected to a maximum load 100A AC circuit This meter has been MID B&D Certified by SGS UK, proving both it's accuracy and quality. This certification allows this model to be used for any sub-billing application

**MID** 

Zhejiang Yongtailong Electronic Co.Ltd.

DEM1A Series Single Phase Din Rail kWh Meter

www.ytl-e.com



# 1. Specifications

## **Technical Parameters**

Content	Parameters
Standard:	EN50470-1/3
Rated Voltage:	230V
Rated Current:	0,25-5(30)A,0,25-5(32)A,0,25-5(40)A,0,25-5(45)A, 0,25-5(50)A,0,25-5(60)A, 0,25-5(80)A,0,25-5(100)A
Impulse Constant:	1000 imp/kWh
Frequency:	50Hz/60Hz
Accuracy Class:	В
LCD Display:	LCD 5+2 = 99999.99kWh
Working Temperature:	-25~70℃
Storage Temperature:	-30~70℃
Power Consumption:	<12VA <1W
Average Humidity:	≤75% (Non Condensing)
Maximum Humidity:	≤95%
Start Current:	0.004lb
Case Protection	IP51 indoor





# 2.Meter Series Details

Туре	DEM1A001	DEM1A002	DEM1A102	
Software Version	V101	V101	V101	
CRC	5A8E	B6C9	6B8D	
Impulse Constant	1000imp/kWh	1000imp/kWh	1000imp/kWh	
Communication	N/A	RS485 Modbus/DLT645	RS485 Modbus/DLT645	
Baud rate	N/A	9600\19200\38400\115200	9600\19200\38400\115200	
	SO1 is SO output for kWh(default) or Active/reactive forward		N/A	
	kWh optional with variable constant 100-2500imp/kWh Divisible by 10000	N/A		
·	SO2 is SO output for kvarh (default) or Active/reactive reverse kWh optional with variable constant 100-2500imp/kvarh Divisible by 10000			
Pulse width	SO:100-1000:100ms SO:1250-2500:30ms	N/A	N/A	
Backlight	Blue	Blue	Blue	
Li-Battery	N/A	N/A	YES	
Multi-tariff	N/A	N/A	YES	
Measurement Mode	1-total =forward 2-Total=reverse 3-Total =forward +reverse (default) 4-Total=Forward-Reverse	1-total =forward 2-Total=reverse 3-Total =forward +reverse (default) 4-Total=Forward-Reverse	1-total =forward 2-Total=reverse 3-Total =forward +reverse (default) 4-Total=Forward-Reverse	
Button	Touch button	Touch button	Touch button	
Button function	Page turning, setting, information display	Page turning, setting, information display	Page turning, setting, information display	
Default setting	1000imp/kWh,100ms 1000imp/kvarh,100ms	9600/NONE /8/1	9600/NONE /8/1	






Measurement	Dutton	DC405 or Dutton	RS485 or Button
Mode setting	Button	RS485 or Button	K3400 OF BUILDIT

# 3. LCD Display layout

## Different values with different indicators



	DEM1A001/DEM1A002/DEM1A102					
	LCD Scrolling Display Page					
Page	Page Content Unit Format Remark					
1	Total active energy	kWh	5+2 00000.00			
2	Forward active energy	kWh	5+2 00000.00			
3	Reverse active energy	kWh	5+2 00000.00	With indicator of "-"		
4	Total reactive energy	kWh	5+2 00000.00			
5	T1 Total active energy	kWh	5+2 00000.00			
6	T1 Total reactive energy	kVArh	5+2 00000.00			
7	T2 Total active energy	kWh	5+2 00000.00			
8	T2 Total reactive energy	kVArh	5+2 00000.00			
9	T3 Total active energy	kWh	5+2 00000.00	Only available in		
10	T3 Total reactive energy	kVArh	5+2 00000.00	DEM1A102		
11	T4 total active energy	kWh	5+2 00000.00			
12	T4 Total reactive energy	kVArh	5+2 00000.00			
13	Resettable Active energy	kWh	5+2 00000.00			
14	Resettable <i>Reactive energy</i>	kVArh	5+2 00000.00			
15	Voltage	V	3+2 000.00			





16	Current	Α	3+2 000.00	With direction indicator
17	Active power	W	5+0 00000	1
18	Reactive power	var	5+0 00000	 
19	Apparent power	VA	5+0 00000	 
20	Power factor	PF	1+2 0.00	With direction and CL
21	Frequency	Hz	2+2 00.00	
22	Forward Active demand	W	5+0 00000	-
23	Forward Maximum active demand	W	5+0 00000	
24	Reverse Active demand	W	5+0 00000	
25	Reverse Maximum active demand	W	5+0 00000	
26	Forward Reactive power demand	var	5+0 00000	
27	Forward Maximum reactive demand	var	5+0 00000	
28	Reverse Reactive demand	var	5+0 00000	
29	Reverse Maximum reactive demand	var	5+0 00000	

Long press button for more than 3 seconds at any Scrolling display page to enter the information display page

	LCD Information display page					
Page	Content	Unit	Format	Remark		
1	SETUP (Long press and enter the password to enter the setup page)					
2	12-digit serial number of the meter		00000000000	Also equal to DLT645 address		
3	Communication address		1-247			
4	Baud rate		6=9600 7=19200 8=38400 9=115200	Available in DEM1A002/ DEM1A102		
5	5 Parity		0=None (default) 1=Odd 2=Even			
6	Stop bit	1	1=1 bit (default) 2=2 bit			
7	Current tariff	 	 	Available in DEM1A102		
8	Date	1	DD/MM/YY	Available in DEM1A102		
9	Time	 	HH/MM/SS	only		
10	Scrolling time	S	0-99 seconds	0 prohibits scrolling display:		



Zhejiang Yongtailong Electronic Co.Ltd.

DEM1A Series Single Phase Din Rail kWh Meter

www.ytl-e.com



			press to turn pages
11	Demand calculation method & cycle	1-30minutes	Default 15minutes
12	Combination code	1-total =forward 2-Total=reverse 3-Total =forward +reverse (default) 4-Total=Forward- Reverse	
13	SO Constant		Default : 1000imp/kWh,100ms 1000imp/kvarh,100ms Available in DEM1A001 only
14	Software version number		
15	CRC code		

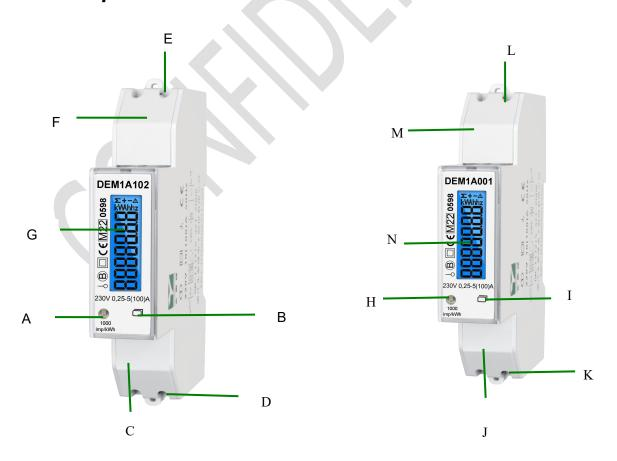
#### **LCD Setting Page** Page | Content Unit **Format** Remark Communication address 1-247 6=9600 2 7=19200 8=38400 Baud rate 9=115200 0=None (default) 3 Parity 1=Odd 2=Even 4 1=1 bit (default) 2=2 bit Stop bit Reset clear-able active 5 kWh 5+2 00000.00 energy 6 Reset clear-able reactive energy kvarh 5+2 00000.00 Reset clear-able maximum 7 W active demand Reset clear-able Maximum 8 W reactive demand 9 Date DD/MM/YY 10 Time HH/MM/SS 0 prohibits scrolling display: S 0-99 S 11 Scrolling time press to turn pages) 12 1-30minutes Default 15minutes Demand calculation method &





!	cycle	 		
13	Combination code	2- 3- +r 4-	total =forward -Total=reverse -Total =forward reverse (default) -Total=Forward- everse	
14	SO constant	i	rom 100 to 2500, ivisible by 10000	Default : 1000imp/kWh,100ms 1000imp/kvarh,100ms Available in DEM1A001 only
15	password setting	!		
16	Quit (long press to return to the scrolling display page)			

# 4. Description





Zhejiang Yongtailong Electronic Co.Ltd.

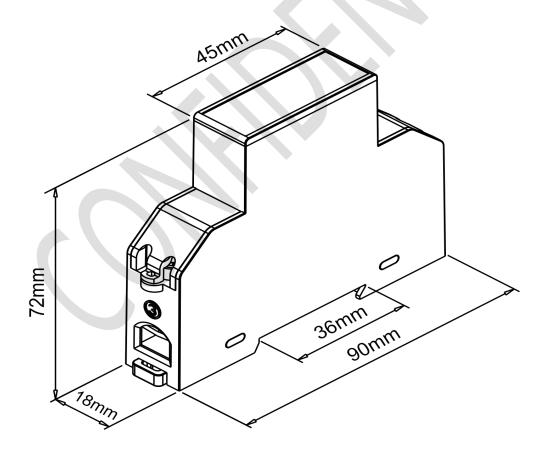
DEM1A Series Single Phase Din Rail kWh Meter

www.ytl-e.com



DEM1A002/102		DEM1A	001
Α	Impulse indication	Н	Impulse indication
В	Button for data checking	1	Button for data checking
С	RS485 Output	J	SO Output
D	L-Out	K	L-Out
E	L-In	L	L-In
F	Neutral Wire	М	Neutral Wire
G	LCD screen	N	LCD screen

## 5. Meter Dimensions

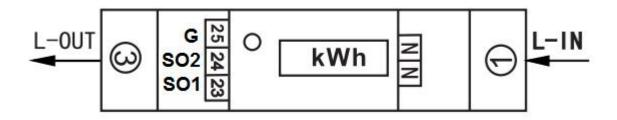






## 6. Wiring Connection

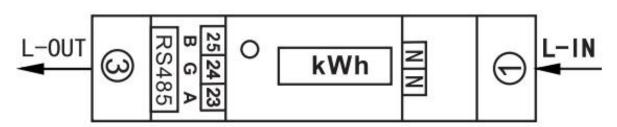
#### **DEM1A001**



**Note:** 23:SO1 is SO output for kWh or Active/reactive forward kWh optional 24:SO2 is SO output for kvarh or Active/reactive reverse kWh optional 25:G is for GND

For Neutral wire, you can connect one N port and connect both.

#### **DEM1A002/102**



Note: 23.24.25 is for A+, G, B-.

If the RS485 communication converter doesn't have G port, no need to connect.

For Neutral wire, you can connect one N port and connect both.

# 7. Safety Instructions

- Case is sealed, do not open the meter. No warranty if case is opened.
- > The meter should be installed indoor or in the outdoor electric meter box.
- > The meter is intended to be installed in a Mechanical Environment 'M1', withShock and



Zhejiang Yongtailong Electronic Co.Ltd.

DEM1A Series Single Phase Din Rail kWh Meter



Vibrations of low significance, as per 2014/32/EU Directive.

> The meter is intended to be installed in Electromagnetic Environment 'E2', as per 2014/32/EU Directive.

### Information for Your Own Safety

This manual does not contain all of the safety measures for operation of this equipment (module, device) because special operating conditions, local code requirements or local regulations may necessitate further measures. However, it does contain information which must be adhered to for your own personal safety and to avoid damage to the equipment. This information is highlighted by a warning triangle with an exclamation mark or a lightning bolt depending on the severity of the warning.



## Warning

Means that failure to observe the instruction can result in death, serious injury or considerable material damage.



#### Caution

Means hazard of electric shock and failure to take the necessary safety precautions will result in death, serious injury or considerable material damage.

#### Qualified personnel

Installation and operation of this equipment described in this manual may only be performed by qualified personal.

Only people that are authorized to install, connect and use this equipment and have the proper knowledge about labeling and grounding electrical equipment and circuits and can do so according to safety and regulatory standards are considered qualified personnel in the manual.

Use for the intend purpose



Zhejiang Yongtailong Electronic Co.Ltd.

DEM1A Series Single Phase Din Rail kWh Meter

www.ytl-e.com



The equipment (device, module) may only be used for the application cases specified in the catalog and the user manual and only in connection with devices and components recommended and approved by YTL.

### Exclusion of liability

We have checked the contents of this publication and every effort has been made to ensure that the descriptions are as accurate as possible. However, deviations from the description cannot be completely ruled out, so that no liability can be accepted for any errors or omissions in the information given. The data in this manual is checked regularly and the necessary corrections will be included in subsequent editions. If you have any suggestions, pls let us know.

### Subject to technical modifications without notice.

### Copyright

Copyright Zhejiang Yongtailong Electronic Co., Ltd. April 2013 All rights Reserved.

It is prohibited to pass on or copy this document or to use or disclose its contents without our express permission. Any duplication is a violation of the law and subject to criminal and civil penalties. All rights reserved, particularly for pending or approved patents award or registered trademarks.

#### General Warning

After removing the packaging make sure the integrity of the unit. If in doubt don't use the equipment and contact technical staff.

Mounting of electric appliances must be carried out only by skilled electricians. It is imperative to observe the generally applicable safety measures.

In case of failure and /or malfunctioning of the device, turn off it. For any repair only contact technical staff. Failure to comply with the above may compromise the device safety.

#### Warranty

The manufacturer will repair or exchange the products while the lead seal is still exited, within 18 months, when discovering the products not accordance with the technical specification.



Zhejiang Yongtailong Electronic Co.Ltd.

DEM1A Series Single Phase Din Rail kWh Meter



# 2. Technical support

For any problems of our products please contact:

Zhejiang Yongtailong Electronic Co.,Ltd

No. 320 Tongsheng road, Tongxiang Zhejiang, China

Post:314500

Tel: 0573-88105559

Fax: 0573-8810042

Web: www.ytl-e.com



